

NPN small signal transistor

SSTA13

Features

(1) High Current Gain.

Packaging specifications

Туре	Package	Taping	
	Code	T116	
	Basic ordering unit (pieces)	3000	
SSTA13		0	

SSTA13 SSTA13 (1)Emitter (2)Base (3)Collactor Abbreviated symbol: R1M

● Absolute maximum ratings (Ta=25°C)

Parameter	Symbol	Limits	Unit
Collector-base voltage	Vсво	30	V
Collector-emitter voltage	Vces	30	V
Emitter-base voltage	Vево	10	V
Collector current	lc	0.3	A
Collector power dissipation	Pc	0.2	W
Junction temperature	Tj	150	°C
Storage temperature	Tstg	-55 to 125	°C

●Electrical characteristics (Ta=25°C

Parameter	Symbol	Min.	Тур.	Max.	Unit	Conditions
Collector-emitter breakdown voltage BVo		30	7	_	V	Ic= 100μA
Collector-emitter breakdown voltage	BVCEO	30	-	-	V	Ic= 10μA
Emitter-base breakdown voltage	ВУЕВО	10	-	-	V	Iε= 10μA
Collector-base cutoff current	Ісво		ı	0.1	μΑ	Vcb= 30V
Emitter-base cutoff current	Гево	-	ı	0.1	μΑ	V _{EB} = 10V
Collector-emitter saturation voltage	VCE(sat)	-	_	1.5	V	Ic/I _B = 100mA/ 0.1mA
Base-emitter voltage	VBE(on)	-	_	2.0	V	VcE= 5V, Ic= 100mA *
DC current transfer ratio	hfe	5000	_	-	_	VcE= 5V, Ic= 10mA
De current transfer fatto		10000	-	_		VcE= 5V, Ic= 100mA *
Transition frequency	f⊤	125	-	_	MHz	Vce= 5V, Ie= 10mA, f=100MHz
Collector output capacitance	Cob	_	5.4	_	pF	Vcb= 10V, f=100kHz, IE=0

^{*} Pulsed

SSTA13 Data Sheet

•Electrical characteristics curves

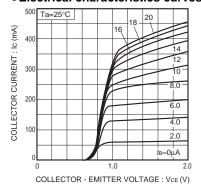


Fig.1 Typical output characteristics (I)

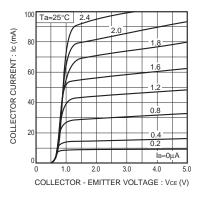


Fig.2 Typical output characteristics (II)

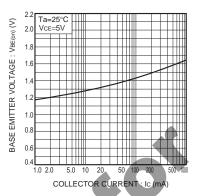


Fig.3 Base emitter 'ON' voltage vs. collector current

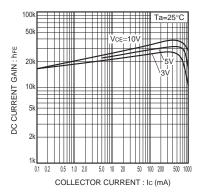


Fig.4 DC current gain vs. collector current (I)

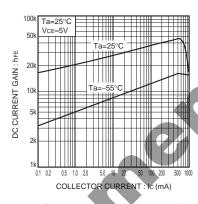


Fig.5 DC current gain vs. collector current (II)

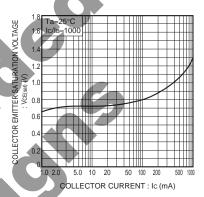


Fig.6 Collector emitter saturation voltage vs. collector current

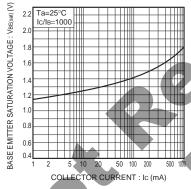


Fig.7 Base emitter saturation voltage vs. collector current




Fig.8 Current gain-bandwidth product vs. collector current

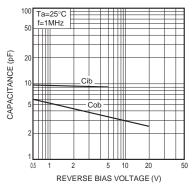


Fig.9 Capacitance vs. reverse bias voltage

Notes

No copying or reproduction of this document, in part or in whole, is permitted without the consent of ROHM Co.,Ltd.

The content specified herein is subject to change for improvement without notice.

The content specified herein is for the purpose of introducing ROHM's products (hereinafter "Products"). If you wish to use any such Product, please be sure to refer to the specifications, which can be obtained from ROHM upon request.

Examples of application circuits, circuit constants and any other information contained herein illustrate the standard usage and operations of the Products. The peripheral conditions must be taken into account when designing circuits for mass production.

Great care was taken in ensuring the accuracy of the information specified in this document. However, should you incur any damage arising from any inaccuracy or misprint of such information, ROHM shall bear no responsibility for such damage.

The technical information specified herein is intended only to show the typical functions of and examples of application circuits for the Products. ROHM does not grant you, explicitly or implicitly, any license to use or exercise intellectual property or other rights held by ROHM and other parties. ROHM shall bear no responsibility whatsoever for any dispute arising from the use of such technical information.

The Products specified in this document are intended to be used with general-use electronic equipment or devices (such as audio visual equipment, office-automation equipment, communication devices, electronic appliances and amusement devices).

The Products specified in this document are not designed to be radiation tolerant.

While ROHM always makes efforts to enhance the quality and reliability of its Products, a Product may fail or malfunction for a variety of reasons.

Please be sure to implement in your equipment using the Products safety measures to guard against the possibility of physical injury, fire or any other damage caused in the event of the failure of any Product, such as derating, redundancy, fire control and fail-safe designs. ROHM shall bear no responsibility whatsoever for your use of any Product outside of the prescribed scope or not in accordance with the instruction manual.

The Products are not designed or manufactured to be used with any equipment, device or system which requires an extremely high level of reliability the failure or malfunction of which may result in a direct threat to human life or create a risk of human injury (such as a medical instrument, transportation equipment, aerospace machinery, nuclear-reactor controller, fuel-controller or other safety device). ROHM shall bear no responsibility in any way for use of any of the Products for the above special purposes. If a Product is intended to be used for any such special purpose, please contact a ROHM sales representative before purchasing.

If you intend to export or ship overseas any Product or technology specified herein that may be controlled under the Foreign Exchange and the Foreign Trade Law, you will be required to obtain a license or permit under the Law.



Thank you for your accessing to ROHM product informations. More detail product informations and catalogs are available, please contact us.

ROHM Customer Support System

http://www.rohm.com/contact/