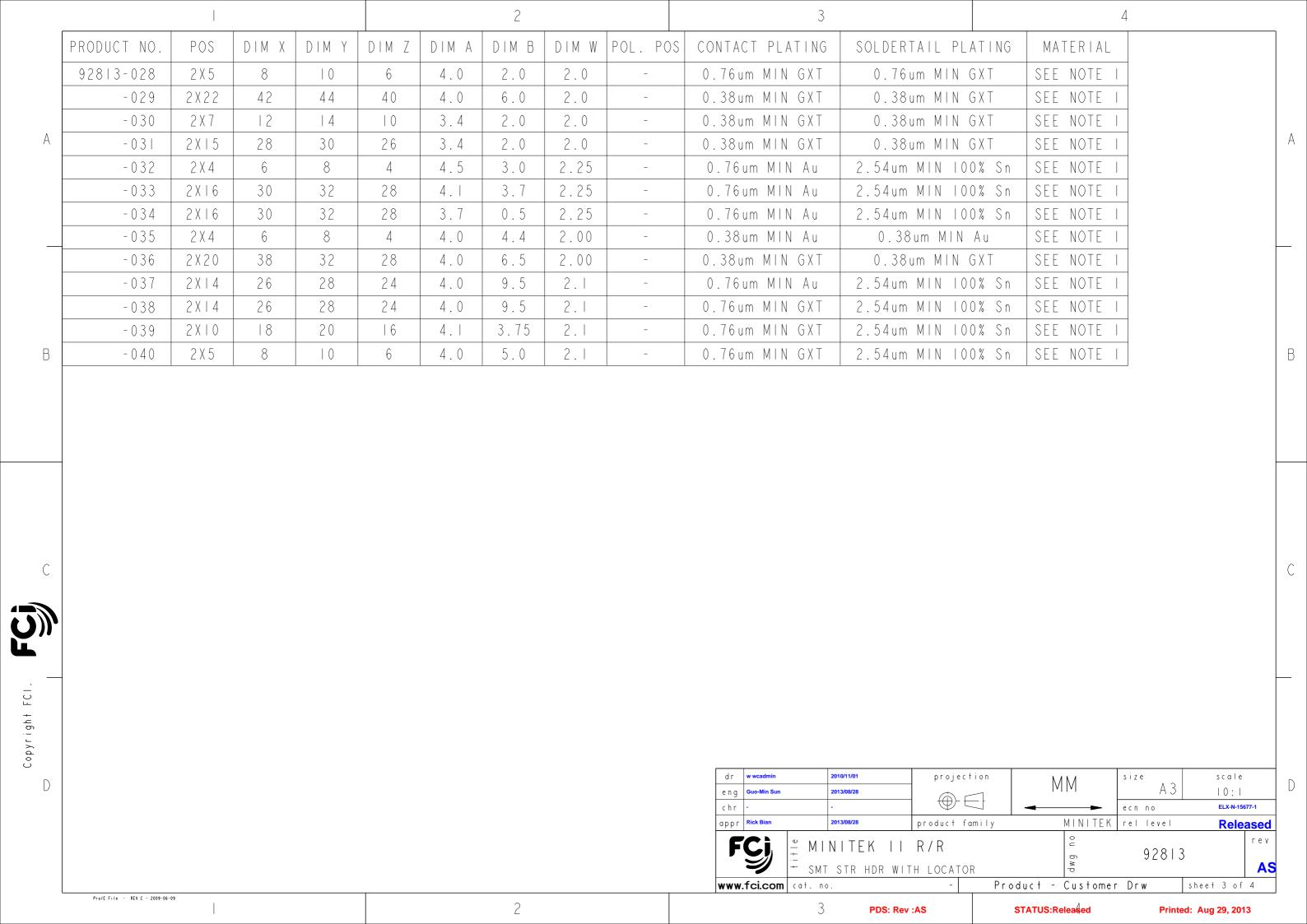


2 3 PDS: Rev :AS STATUS:Released Printed: Aug 29, 2013



Α

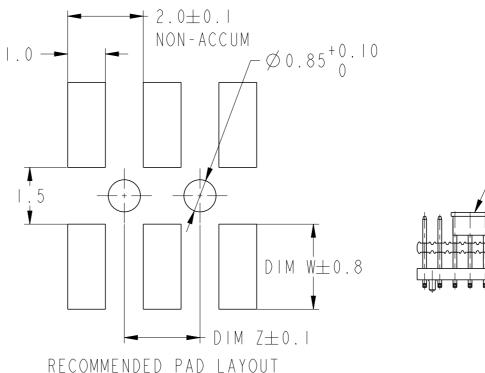
В

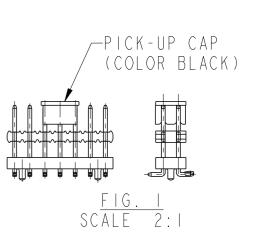
- (I) MATERIAL:
  - BODY: GLASS FILLED PCT UL 94V-0 NATURAL (BEIGE) PIN: PHOSPHOR BRONZE
- 2. TOLERANCE UNLESS OTHERWISE NOTED  $\pm$ 0.25
- (3.) DIM I.0  $\pm$ 0.15 APPLIES TO MOLDED SIDE(S) ONLY. IF SIDE(S) ARE BROKEN, DIM I.5 MAX APPLIES.
- (4.) RECESS APPLIES TO MOLDED SIDE(S) ONLY.
- (5) POLARISATION BY OMISSION OF PIN. POSITION REFER TO TABLE.
- 6. P/N 92813-XXXT TO BE PACKED IN TUBE.
- 7. P/N 92813-011TC, 014TC, 023TC & 024TC TO BE PACKED IN TUBE WITH PICK-UP CAP INSTALLED IN THE CENTRE OF THE PRODUCT. SEE FIG. 1.
- 8. P/N 92813-024TR, 92813-032TRLF, 92813-038TRLF, 92813-039TRLF AND 92813-040TRLF TO BE PACKED IN TAPE & REEL WITH PICK-UP CAP INSTALLED IN THE CENTRE OF THE PRODUCT. SEE FIG. 1.
- 9. PRODUCT PART NUMBER DESCRIPTIONS: 92813 XXX LF

LEAD FREE. SEE NOTE 10
NO. OF POSITIONS (RANDOM)

- P/N:92813-XXXLF IS SAME TO 92813-XXX. THE SUFFIX 'LF' IS ADDED JUST FOR EASY LEAD FREE IDENTIFICATION.
- II. THE HOUSING WILL WITHSTAND EXPOSURE TO 255°C PEAK TEMPERATURE FOR IO SECONDS IN A CONVECTION, INFRA-RED OR VAPOR PHASE REFLOW OVEN

- 12. THE HOUSING WILL WITHSTAND EXPOSURE TO 260°C PEAK TEMPERATURE FOR 10 SECONDS IN A WAVE SOLDER APPLICATION WITH A MINIMUM 1.57mm THICK CIRCUIT BOARD.
- 13. THIS PRODUCT MEETS EUROPEAN UNION DIRECTIVES AND OTHER COUNTRY REGULATIONS AS DESCRIBED IN GS-22-008.





2010/11/01 projection size scale MMA 3 5:2 e n g Guo-Min Sun 2013/08/28  $\bigcirc$ ELX-N-15677-1 ecn no MINITEK rel level appr Rick Bian 2013/08/28 product family Released <sup>©</sup> MINITEK II R/R 92813 SMT STR HDR WITH LOCATOR www.fci.com | cat. no. Product - Customer Drw sheet 4 of 4

Pro/E File - REV C - 2009-06-09

2

3 PDS: Rev :AS

STATUS:Released

Printed: Aug 29, 2013

**元** 

C

Copyright FCI

\_

D